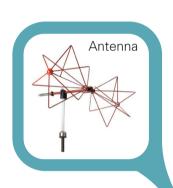



S1210 EMI Pre-compliance Software Data Sheet

S1210 EMI Pre-compliance Software
DSA Series Spectrum Analyzer
EMC Laboratory









Product Overview

S1210 EMI Pre-compliance Software is a PC application software developed by **RIGOL** for DSA1000A, DSA1000, DSA800 and DSA800E (with the EMI-DSA800 option) with the EMI function. This software is designed on the basis of the standard drive VISA and you can realize the communication between the software and instrument via USB-TMC or LAN interface to control the instrument.

You can perform conduction and radiation tests using S1210 EMI Pre-compliance Software and **RIGOL** DSA series spectrum analyzer. You can measure the interference voltage on the power cable using the linear impedance stability network (LISN) and perform amplitude correction on the results by loading the correction factor (preamplifier, attenuator, antenna, cable, or correction array) automatically in the radiation test.

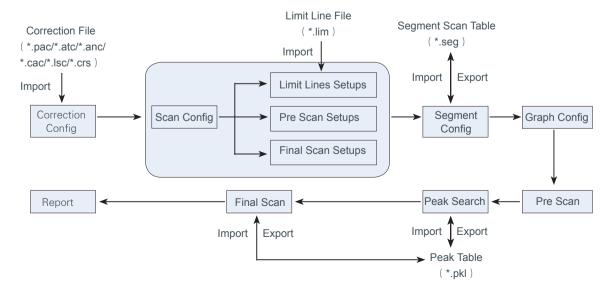
This software also provides various functions to facilitate your measurements. You can set various parameters (such as the frequency range, resolution bandwidth, and scan time) via the scan table. After performing a scan, the results can be displayed in log or linear format. You can search for signal peak value and view the results displayed in the peak table. Besides, you can mark and delete the undesired signal, as well as easily recognize signals that do not pass the standard limit line. The software also supports the marker table. In the marker table, you can double click the table to add a marker to mark any frequency point that interests you.

Product Features

- Introduce the workspace concept; manage multiple measurements
- Support the demo mode for you to enjoy a great user experience with the software, without connecting the instrument or obtaining a license
- Provide data manager function for you to edit required files for the software
- · Provide amplitude correction function for you to preview the correction setting and get the calibration results in a timely manner
- Provide pre san and final scan, support three trace display modes: "Clear/Write", "Repeat Clear/Write", and "Repeat Max Hold"
- Provide the limit line for you to quickly judge the measurement results
- Support segment scanning and editing for the table to accelerate the measurement speed
- Frequency axis supports the scale display in linear or log format
- Amplitude axis supports multiple amplitude units
- Provide comprehensive peak search settings for you to search for the desired peaks that meet with your search conditions
- Support importing and exporting the peak table
- Support editing the marker table, marking any frequency point that interest you
- Support the reference trace, easy for you to compare the measurement results
- Support easy operation on the spectrum graph, convenient for you to analyze the results
- Provide report generation function

Product Functions

To quickly perform the EMI test with the software, we recommend you to follow the measurement procedures as shown in the figure below.



Correction Config

Load and select the correction file; compensate the gain or loss of the external devices (such as the antenna and cable). You can view the correction data in the Correction Preview.

Scan Config

Load and select the limit line file, set the limit lines, configure parameters for pre scan and final scan.

Segment Config

Set the parameters for the segment scan separately, and view the segment scan data sheet in the segment table. Besides, you can export the segment scan table currently edited, or import the edited segment scan table.

Graph Config

Set the graph axis and the graph title.

Pre Scan

Perform segment pre scan based on the segment scan setting to improve the measurement speed of the software. After the scan is completed, you can preview the measurement results in the spectrum graph, and compare the results with the set limit line value.

Peak Search

Perform the peak search operation. The software filters and marks the peak table according to the user-defined conditions. You can edit the peak table; add or delete frequency points; export/import the peak table.

Final Scan

The final scan provides a more accurate scan on the critical interference signals to ensure the measurement accuracy of the software.

Report

Fill in the actual parameter values based on the current measurement environment, and add remarks if necessary. You can also print the activated measurement report for further progressing of the measurement values.

Specifications

S1210 EMI Pre-compliance Software	D04705	400 kH= 4- 500 MH=	
Frequency range	DSA705	100 kHz to 500 MHz	
	DSA710	100 kHz to 1 GHz	
	DSA815/DSA815-TG	9 kHz to 1.5 GHz	
	DSA832/DSA832-TG	9 kHz to 3.2 GHz	
	DSA875/DSA875-TG	9 kHz to 7.5 GHz	
	DSA832E/DSA832E-TG	9 kHz to 3.2 GHz	
	DSA1030/DSA1030-TG	9 kHz to 3 GHz	
	DSA1030A/DSA1030A-TG	9 kHz to 3 GHz	
Attenuation	DSA705		
	DSA710		
	DSA815/DSA815-TG	0 dB to 30 dB	
	DSA832/DSA832-TG	0 dB t0 30 dB	
	DSA875/DSA875-TG		
	DSA832E/DSA832E-TG		
	DSA1030/ DSA1030-TG	0 dB to 50 dB	
	DSA1030A/ DSA1030A-TG	0 08 10 50 08	
	DSA705		
	DSA710	100 Hz, 300 Hz, 1 kHz, 3 kHz, 10 kHz, 30 kHz, 100 kHz	
	DSA815/DSA815-TG	300 kHz, 1 MHz	
Pre scan resolution bandwidth/final scan resolution bandwidth (-3 dB)	DSA1030/DSA1030-TG		
	DSA832/ DSA832-TG		
	DSA875/ DSA875-TG	10 Hz, 30 Hz, 100 Hz, 300 Hz, 1 kHz, 3 kHz, 10 kHz,	
	DSA832E/DSA832E-TG	30 kHz, 100 kHz, 300 kHz, 1 MHz	
	DSA1030A/ DSA1030A-TG		
Pre scan resolution bandwidth/final scan resolution bandwidth (-6 dB)	DSA705		
	DSA710		
	DSA815/DSA815-TG	200 Hz, 9 kHz, 120 kHz	
	DSA832/DSA832-TG		
	DSA875/DSA875-TG		
	DSA832E/DSA832E-TG		
	DSA1030/DSA1030-TG		
	DSA1030A/DSA1030A-TG		

Measurement time	DSA705		
	DSA710	0.0167 ms to 2500 ms	
	DSA815/ DSA815-TG		
	DSA832/ DSA832-TG	0.0167 ms to 5333.3 ms	
	DSA832E/DSA832E-TG		
	DSA875/ DSA875-TG	0.0167 ms to 12500 ms	
	DSA1030/ DSA1030-TG	0.0167 ms to 5000 ms	
	DSA1030A/ DSA1030A-TG		

Ordering Information

	Description	Order Number
	EMI PC software	S1210 EMI Pre-compliance Software
Model	spectrum analyzer, 100 kHz to 500 MHz (with preamplifier)	DSA705
	spectrum analyzer, 100 kHz to 1 GHz (with preamplifier)	DSA710
	spectrum analyzer, 9 kHz to 1.5 GHz (with preamplifier)	DSA815
	spectrum analyzer, 9 kHz to 3.2 GHz	DSA832
	spectrum analyzer, 9 kHz to 7.5 GHz	DSA875
	spectrum analyzer, 9 kHz to 3.2 GHz	DSA832E
	spectrum analyzer, 9 kHz to 1.5 GHz (with preamplifier, with tracking generator, factory installed)	DSA815-TG
	spectrum analyzer, 9 kHz to 3.2 GHz (with tracking generator, factory installed)	DSA832-TG
	spectrum analyzer, 9 kHz to 7.5 GHz (with tracking generator, factory installed)	DSA875-TG
	spectrum analyzer, 9 kHz to 3.2 GHz (with tracking generator, factory installed)	DSA832E-TG
	spectrum analyzer, 9 kHz to 3 GHz (with preamplifier)	DSA1030A
	spectrum analyzer, 9 kHz to 3 GHz	DSA1030
	spectrum analyzer, 9 kHz to 3 GHz (with preamplifier, with tracking generator, factory installed)	DSA1030A-TG
	spectrum analyzer, 9 kHz to 3 GHz (with tracking generator, factory installed)	DSA1030-TG
Option	EMI filter &quasi-peak detector	EMI-DSA800



HEADQUARTER

RIGOL TECHNOLOGIES, INC.
No.156,Cai He Village,
Sha He Town,
Chang Ping District, Beijing,
102206 P.R.China
Tel:+86-10-80706688
Fax:+86-10-80705070
Electronic Measurement
Instrument service and support
email:EMD_support@rigol.com
Chemical Analysis Instrument
service and support email:service.
chem@rigol.com

EUROPE

Lindbergh str. 4 82178 Puchheim Germany Tel: 0049- 89/89418950

RIGOL TECHNOLOGIES GmbH

Email: info-europe@rigoltech.com

NORTH AMERICA

Email: info@rigol.com

RIGOL TECHNOLOGIES, USA INC. 10200 SW Allen Blvd, Suite C Beaverton, OR 97005, USA Toll free: 877-4-RIGOL-1 Office: (440) 232-4488 Fax: (216)-754-8107

JAPAN

RIGOL TECHNOLOGIES JAPAN G.K. Tonematsu Bldg. 5F, 2-33-8 Nihonbashi-Ningyocho, Chuo-ku, Tokyo 103-0013 Japan

Tel: +81-3-6264-9251 Fax: +81-3-6264-9252 Email: info-japan@rigol.com

RIGOL® is the registered trademark of **RIGOL** Technologies, Inc. Product information in this document subject to update without notice. For the latest information about **RIGOL**'s products, applications and services, please contact local **RIGOL** office or access **RIGOL** official website: www.rigol.com