

5 Year Warranty

California Instruments Asterion AC Series

High Performance Programmable AC / DC Power Source

500 VA - 36000 VA 200 / 400 Vac 250 / 500 Vdc

Advanced Features

- High power density in 1U / 2U / 4U / 14U chassis up to 18kVA
- Intuitive touch panel control
- Innovative iX2[™] current doubling technology
- Multi-language display for global operation
- Auto paralleling for higher power
- Single phase 1U models and 1 or 3 phase selectable 2U / 4U / 14U models
- Complete avionic test suites (optional)
- ATE version available in 1U, 2U and 4U models
- Standard LXI LAN, USB and RS232, optional GPIB
- Legacy CSW5550 Emulation on the AST6003A1 Model



Performance, Reliance, Brilliance,

Inspired by the enduring power of a brilliant star, the California Instruments Asterion line of AC power sources by AMETEK Programmable Power combines intelligence and flexibility to create an advanced platform of AC solutions. This easy-to-configure design features sophisticated technology for delivering high performance, programmable AC and DC power. Its sleek design packs maximum power density into a low-profile form factor with an intuitive touch screen interface placing that power at your fingertips. Centralized control and unparalleled modularity make Asterion the most adaptable platform on the market. Its groundbreaking capabilities set the standard for affordable, precision power sources.

Maximize rack space utilization with leading AC power density in 1U/2U/4U chassis.

Employ full output power over widest voltage range with iX2™ technology.

Quickly and expertly control the AC source with intuitive touchscreen.

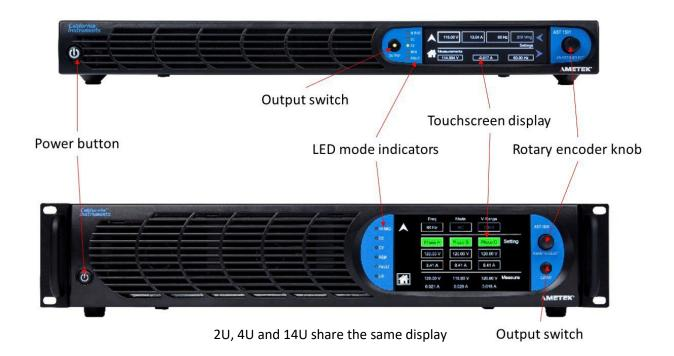
Control via Front Panel Touchscreen & Encoder or available digital control interfaces.

The Asterion AC Series is Digital Signal Processor (DSP) controlled and can be operated from the intuitive, easy to use front panel touchscreen or the Ethernet LXI, USB and RS232 standard control interfaces, as well as through the optional GPIB control interface.

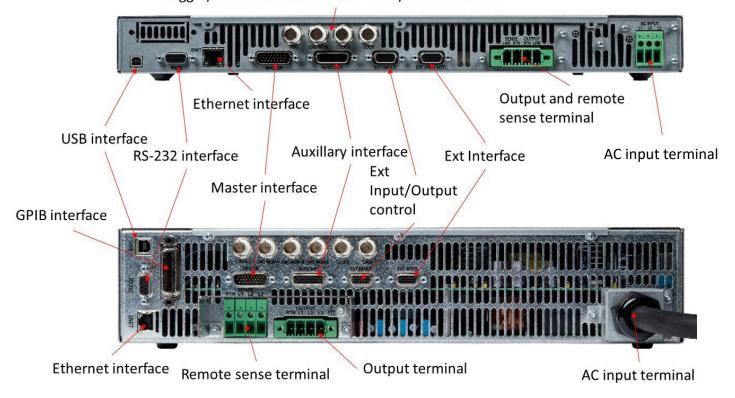
The touchscreen function group icons include a Dashboard, Output Programing Parameters, Measurements, Sequencing, Configuration, Control Interfaces, Applications, and System Settings. Function selection and parameter entry can be achieved either by direct selection from the touchscreen or by using the encoder selector button. The control resolution is adjusted by a dynamic rate change algorithm that combines the benefits of precise control over small parameter changes with quick sweeps through the entire range.



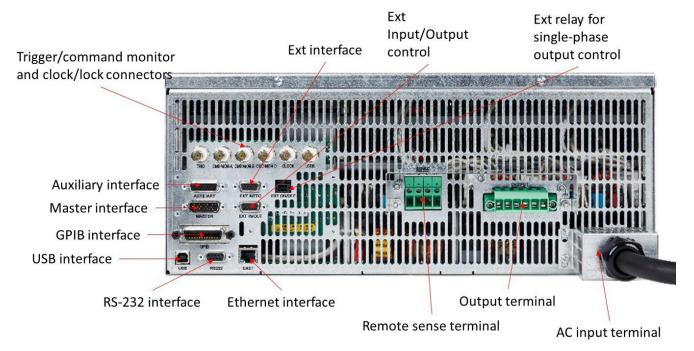
Product Controls and Interfaces



Trigger/command monitor and clock/lock connectors



Product Controls and Interfaces (continued)



14U rear panel



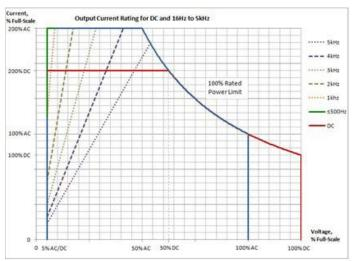
Applications

The Asterion AC Series is designed for testing today's complex electronics, including avionics, telecommunications and commercial electronics requiring low profile, light weight power sources with high power density. Other applications include:

- Commercial and military avionics test
- AC power simulation
- Manufacturing and process control
- Frequency & voltage conversion
- IEC standards testing
- ATE applications

iX2[™] Constant-Power Mode Output Characteristic

The iX2[™] Constant-Power mode has an output characteristic where full rated output power is available from 50% of full-scale output voltage to 100% of full-scale output voltage, as depicted in the graphs of Figure 1-1 and Figure 1-2. The output current versus output voltage follows a constant-power relation where the output current would be 200% of the full-scale value when the output voltage is 50% of full scale. The current ratings are also a function of output frequency, as shown in Figure 1-1 for the AST 751, AST 1501, AST 2253, AST4503, AST6003, AST12K3, AST18K3 and AST 3001 (1-Phase) models above 500 Hz, and in Figure 1-2 for the AST 501, AST 1503, and AST 3003 (3-Phase) models above 1.2 kHz.



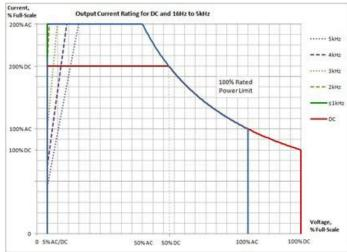
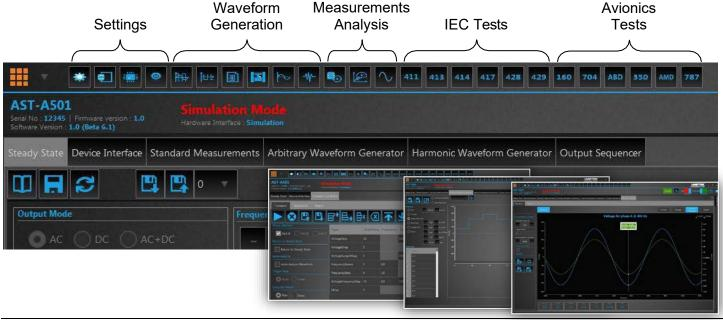


Figure 1-1. iX2[™] Constant-Power: Output Current Versus Voltage, AST 751, AST 1501, AST 2253, AST 3003, AST 4503, AST 6003, AST12K3, AST18K3 (1-ph)

Figure 1-2. iX2[™] Constant-Power: Output Current Versus Voltage, AST 501, AST 1503, AST 3003 (3-ph)

Asterion AC Virtual Panels (Graphical User Interface)

Virtual Panels allow remote control of the Asterion AC power source as well as programming communication and monitoring for the Asterion ATE model without front panel display.



Specifications

Model	AST 501	AST 751	AST 1501
Enclosure	1U	1U	1U
Output Phase	1-Phase	1-Phase	1-Phase
Output Power	500 VA/ 500 W	750 VA/ 750 W	1,500 VA/ 1,500 W; derate output power from 1,500 W at 103.5 VAC to 1,300 W at 90 VAC
AC and AC+DC	Low-Range:	Low-Range:	Low-Range:
Output Current,	2.5 A (RMS) at 200 VAC.	3.75 A (RMS) at 200 VAC.	7.5 A (RMS) at 200 VAC.
Full-Scale	5 A ⁽¹⁾ (RMS) at 100 VAC	7.5 A ⁽¹⁾ (RMS) at 100 VAC.	15.0 A ⁽¹⁾ (RMS) at 100 VAC.
	High-Range:	High-Range:	High-Range:
	1.25 A (RMS) at 400 VAC.	1.88 A (RMS) at 400 VAC.	3.75A (RMS) at 400 VAC.
	2.5 A ⁽¹⁾ (RMS) at 200 VAC.	3.75 A ⁽¹⁾ (RMS) at 200 VAC.	7.5 A ⁽¹⁾ (RMS) at 200 VAC.
DC Output Current,	Low-Range:	Low-Range:	Low-Range:
Full-Scale	2.0 ADC at 250 VDC.	3.0 ADC at 250 VDC.	6.0 ADC at 250 VDC.
	4.0 ADC ⁽¹⁾ at 125 VDC.	6.0 ADC ⁽¹⁾ at 125 VDC	12.0 ADC ⁽¹⁾ at 125 VDC
	High-Range:	High-Range:	High-Range:
	1.0 ADC at 500 VDC.	1.5 ADC at 500 VDC.	3.0 ADC at 500 VDC.
	2.0 ADC ⁽¹⁾ at 250 VDC.	3.0 ADC ⁽¹⁾ at 250 VDC.	6.0 ADC ⁽¹⁾ at 250 VDC
Model	AST 1503	AST 2253	AST 3003
Enclosure	2U	2U	2U
Output Phase	1-Phase/3-Phase	1-Phase/3-Phase	1-Phase/3-Phase
Output Power	1,500 VA/1,500 W; 500 W, maximum per phase; derate output power from 1,500 W at 103.5 VAC to 1,300W at 90 VAC.	2,250 VA/2,250 W; 750W, maximum per phase; derate output power from 1,900 W at 132 VAC to 1,300W at 90 VAC.	3,000 VA/ 3,000 W; 1,000 W, maximum per phase; derate output power from 3,000 W at 207 VAC to 2,600W at 180 VAC, and 1,900 W at 132 VAC to 1,300W at 90 VAC.
AC and AC+DC	Low-Range:	Low-Range:	Low-Range:
Output Current,	2.5 A (RMS) at 200 VAC.	3.75 A (RMS) at 200 VAC.	5 A (RMS) at 200 VAC.
Full-Scale,	5.0 A ⁽¹⁾ (RMS) at 100 VAC	7.5 A ⁽¹⁾ (RMS) at 100 VAC	10.0 A ⁽¹⁾ (RMS) at 100 VAC
per phase	High-Range:	High-Range:	High-Range:
	1.25 A (RMS) at 400 VAC.	1.88 A (RMS) at 400 VAC.	2.5A (RMS) at 400 VAC.
	2.5 A ⁽¹⁾ (RMS) at 200 VAC	3.75 A ⁽¹⁾ (RMS) at 200 VAC	5 A ⁽¹⁾ (RMS) at 200 VAC
	1-Phase mode: X3.	1-Phase mode: X3.	1-Phase mode: X3.
DC Output Current,	Low-Range:	Low-Range:	Low-Range:
Full-Scale,	2.0 ADC at 250 VDC.	3.0 ADC at 250 VDC.	4.0 ADC at 250 VDC.
per phase	4.0 ADC ⁽¹⁾ at 125 VDC	6.0 ADC ⁽¹⁾ at 125 VDC	8.0 ADC ⁽¹⁾ at 125 VDC
	High-Range:	High-Range:	High-Range:
	1.0 ADC at 500 VDC.	1.5 ADC at 500 VDC.	2.0 ADC at 500 VDC.
	2.0 ADC ⁽¹⁾ at 250 VDC	3.0 ADC ⁽¹⁾ at 250 VDC	4.0 ADC ⁽¹⁾ at 250 VDC



Model	AST 4503	AST 6003	AST12K3
Enclosure	4U	4U	14U
Output Phase	1-Phase/3-Phase	1-Phase/3-Phase	1-Phase/3-Phase
Output Power	4,500 VA/4,500 W; 1500 W, maximum per phase;	6,000 VA/6,000 W; 2,000 W, maximum per phase;	12,000 VA/12,000 W; 4,000 W, maximum per phase;
AC and AC+DC Output Current, Full-Scale, per phase	Low-Range: 7.5 A (RMS) at 200 VAC. 15 A ⁽¹⁾ (RMS) at 100 VAC High-Range: 3.75 A (RMS) at 400 VAC. 7.5 A ⁽¹⁾ (RMS) at 200 VAC 1-Phase mode: X3.	Low-Range: 10 A (RMS) at 200 VAC. 20 A ⁽¹⁾ (RMS) at 100 VAC High-Range: 5 (RMS) at 400 VAC. 10 A ⁽¹⁾ (RMS) at 200 VAC 1-Phase mode: X3.	Low-Range: 20 A (RMS) at 200 VAC. 40 A ⁽¹⁾ (RMS) at 100 VAC High-Range: 10 (RMS) at 400 VAC. 20 A ⁽¹⁾ (RMS) at 200 VAC 1-Phase mode: X3.
DC Output Current, Full-Scale, per phase	Low-Range: 6 ADC at 250 VDC. 12 ADC ⁽¹⁾ at 125 VDC High-Range: 3 ADC at 500 VDC. 6 ADC ⁽¹⁾ at 250 VDC 1-Phase mode: X3.	Low-Range: 8 ADC at 250 VDC. 16 ADC ⁽¹⁾ at 125 VDC High-Range: 4 ADC at 500 VDC. 8 ADC ⁽¹⁾ at 250 VDC 1-Phase mode: X3.	Low-Range: 16 ADC at 250 VDC. 32 ADC ⁽¹⁾ at 125 VDC High-Range: 8 ADC at 500 VDC. 16 ADC ⁽¹⁾ at 250 VDC 1-Phase mode: X3.

Model	AST18K3	
Enclosure	14U	
Output Phase	1-Phase/3-Phase	
Output Power	18,000 VA/18,000 W;	
	6000 W, maximum per phase;	
AC and AC+DC	Low-Range:	
Output Current,	30 A (RMS) at 200 VAC.	
Full-Scale,	60 A ⁽¹⁾ (RMS) at 100 VAC	
per phase	High-Range:	
	15 A (RMS) at 400 VAC.	
	30 A ⁽¹⁾ (RMS) at 200 VAC	
	1-Phase mode: X3.	
DC Output Current,	Low-Range:	
Full-Scale,	24 ADC at 250 VDC.	
per phase	48 ADC ⁽¹⁾ at 125 VDC	
	High-Range:	
	12 ADC at 500 VDC.	
	24 ADC ⁽¹⁾ at 250 VDC	
	1-Phase mode: X3.	

⁽¹⁾ Refer to "iX2 $^{\text{TM}}$ Constant-Power Mode Output Characteristic" on Section 1.1.2.



Model	All Models	
Maximum RMS Output Current	200% of the full-scale RMS current at ≤50% of full-scale voltage. Refer to Figure 1-1 and Figure 1-2 for	
	graphs of current rating as a function of output frequency.	
iX2™ Constant-Power Mode	Constant-Power output capability in each output voltage range with full rated output power from 50% of	
	full-scale output voltage to 100% of full-scale; the output current increases to 200% of rated current at	
	50% full-scale output voltage from 100% rated current at 100% of full-scale voltage. Refer to Figure 1-1	
	and Figure 1-2 for graphs of current rating as a function of output frequency.	
AC and AC+DC Output Voltage,	Low-Range: 0 to 200 V(RMS); High-Range: 0 to 400 V(RMS)	
Full-Scale		
DC Output Voltage,	Low-Range: 0 to 250 VDC; High-Range: 0 to 500 VDC	
Full-Scale		
DC Offset Voltage, Typical	±20 mVDC, ≥40 Hz	
Output Float Voltage	566 V(PK), maximum from either output terminal to chassis	
Voltage Programming Accuracy	±(0.1% of actual + 0.2% of full-scale) for DC, and AC 16 Hz to 1 kHz; >1 kHz, add ±0.2% of full-scale/kHz;	
	add ±0.1% of full scale for AC+DC mode. Valid from 5% of full-scale to 200 VAC(RMS)/250 VDC in low-	
	range and 400 VAC(RMS)/500 VDC in high-range; with sense leads connected.	
Voltage Resolution	≤0.02 V, AC, DC, and AC+DC mode	
Voltage Temperature Coefficient,	≤100 ppm/°C of full-scale	
Typical		
Voltage Stability,	±0.1% of full-scale over 8 hours; with constant line, load, and temperature;	
Typical	with sense leads connected	
Voltage Distortion	0.25% maximum, 16 Hz to 100 Hz; 0.5% maximum, >100Hz to 500 Hz; and	
	1% maximum, >500 Hz to 1 kHz, plus 1%/kHz to 5 kHz; with full linear load or no load	
Voltage	≥10 V/µs with full-scale programmed voltage step	
Slew Rate, Typical		
Current	Programmable from zero to 200% of full-scale rating in each output range. Refer to Figure 1-1 and Figure	
Programming Range	1-2 for graphs of current rating as a function of output frequency.	
Current Programming Accuracy	± (0.3% of actual + 0.5% of full-scale) for DC, and AC 16 Hz to 1.2 kHz; add ±0.1% of full-scale for AC+DC	
	mode. Valid from 5% of full scale to 100% of full-scale.	
	HF option: for High-Range, add 1.2% of maximum/kHz; for Low Range, add 0.1% of maximum/kHz; Valid	
	from 20% of full-scale to 200% of full-scale.	
Line Regulation	±0.015% of full-scale voltage, for a ±10% input line change; DC, or 40 Hz to 5 kHz.	
Load Regulation	±0.025% of full-scale voltage, for 100% of rated resistive load change; DC, or 40 Hz to 1 kHz, above 1 kHz,	
	add ±0.015% of full-scale/kHz	



Model	All Models	
Voltage and Current Programming Overrange, Typical	1% of full-scale	
Noise Level, Typical	AC output: 450 mV(RMS), low-range; 750 mV(RMS), high-range;	
	at ≥40 Hz output frequency; bandwidth, 20 kHz to 1 MHz;	
	DC output: 400 mV(RMS), low-range; 700 mV(RMS), high-range;	
	bandwidth, 20 Hz to 1 MHz.	
Remote Sense	5 V(RMS), maximum total output lead drop	
Crest Factor	AST 751, AST 1501, AST 3001, AST 2253, AST 4503, AST 6003, AST12K3, AST18K3:	
	5:1 of full-scale current in each output range (ratio of peak output current to RMS full scale output	
	current). AST 501, AST 1503, AST 3003: 7:1 of full-scale current in each output range (ratio of peak	
	output current to RMS full scale output current).	
Power Factor	0, lagging to 0, leading	
Frequency Range	Standard models: DC, and 16 Hz to 1.2 kHz;	
	LF option: DC, and 16 Hz to 550 Hz;	
	HF option: DC, and 16 Hz to 5 kHz	
Frequency Accuracy	Standard models: ±(0.01% of actual + frequency resolution/2);	
	FC option: ±0.25%.	
Frequency Resolution	0.01 Hz resolution, 16-81.91 Hz;	
	0.1 Hz resolution, 82-819.1 Hz;	
	1 Hz resolution, 820-5000 Hz;	
	with LKM/LKS option: 1 Hz resolution, 16-5000 Hz.	
Frequency	10 ppm/ºC of full-scale in each range	
Temperature Coefficient, Typical	10 ppin/ - C of fun-scale in each range	
Phase Programming Range	0.0 º to 360.0 º, relative to external synchronization signal; in multi-phase group, Auxiliary unit output	
	voltage is relative to the Leader unit output voltage, with the Leader unit as reference 0°.	
Phase Accuracy	±1º, 16 Hz to 100 Hz; ±2º >100 Hz to 1.2 kHz, plus ±1º/kHz above 1.2 kHz	
Phase Programming Resolution	±0.4º	

AC Input Specifications			
Model	AST 501	AST 751	AST 1501
Enclosure	1U	1U	10
	100VAC-120VAC/	100VAC-120VAC/	100VAC-120VAC/
Input Voltage,	200-240 VAC;	200-240 VAC;	200-240 VAC;
Nominal Rating	1-Phase and 3-Phase, line-	1-Phase and 3-Phase, line-	1-Phase and 3-Phase,
	neutral or line-line .	neutral or line-line.	line-neutral or line-line.
	90-132 VAC/	90-132 VAC/	90-132 VAC/
Input Voltage,	180VAC-264VAC	180VAC-264VAC	180VAC-264VAC;
Operating Range			refer to output power section for derating as a
			function of input voltage.
Input Current, Maximum	7.6 A(RMS) at 90 VAC	11 A(RMS) at 90 VAC	20 A(RMS) at
with			90 VAC to 103.5 VAC
1-Phase Input			
Input Current, Maximum	4.4 A(RMS) at 90 VAC	6.5 A(RMS) at 90 VAC	13 A(RMS) at 90 VAC
with			
3-Phase Input			



Model	AST 1503	AST 2253	AST 3003
Enclosure	2U	2U	2U
	100VAC-120VAC/	100VAC-120VAC/	100VAC-120VAC/
Input Voltage,	200-240 VAC;	200-240 VAC;	200-240 VAC;
Nominal Rating	1-Phase and 3-Phase, line-	1-Phase and 3-Phase, line-neutral or	1-Phase and 3-Phase, line-neutral or line-
	neutral or line-line .	line-line.	line.
	90-132 VAC/	90-132 VAC/	90-132 VAC/
	180VAC-264VAC;	180VAC-264VAC;	180VAC-264VAC;
Input Voltage,	refer to output power	refer to output power section for	refer to output power section for deratir
Operating Range	section for derating as a	derating as a function of input	as a function of input voltage.
	function of input voltage.	voltage.	as a ranction of input voltage.
	20 A(RMS) at	20 A(RMS) at	20 A(RMS) at
Input Current, Maximum	90 VAC to 103.5 VAC;	90 VAC to 132 VAC;	90 VAC to 132 VAC;
with	90 VAC to 103.5 VAC;	,	·
1-Phase Input		15 A(RMS) at 180 VAC.	20 A(RMS) at
			180 VAC to 207 VAC.
Input Current, Maximum	13 A(RMS) at	10 A(RMS) at 180 VAC,	13 A(RMS) at 180 VAC,
with	90 VAC to 103.5 VAC,	line-to line	line-to line
3-Phase Input	line-to line		
Model	AST 4503	AST 6003	AST 12K3
Enclosure	4U	4U	14U
	3 Phase, 3 Wire + Ground	3 Phase, 3 Wire + Ground	3 Phase, 3 Wire + Ground
Input voltage type (Only	(or)	(or)	(or)
factory configurable)	3 Phase + Neutral (4 wire +	3 Phase + Neutral (4 wire + Ground)	3 Phase + Neutral, 4 wire + Ground
	Ground)		
Input Voltage,	200/208/240 VAC, 3 Phase,	200/208/240 VAC, 3 Phase, Line -	200/208/240 VAC, 3 Phase, Line - Line
Nominal Rating for 3-	Line - Line	Line	
phase, 3 Wire + Ground			
input			
Input Voltage,	180 - 264 VAC, 3 Phase,	180 - 264 VAC, 3 Phase, Line - Line	180 - 264 VAC, 3 Phase, Line - Line
Operating range for 3-	Line - Line		
phase, 3 Wire + Ground			
input			
I Wlk	380 VAC/ 400 VAC/ 415	380 VAC/ 400 VAC/ 415 VAC, 3	380 VAC/ 400 VAC/ 415 VAC, 3 Phase,
Input Voltage,	VAC, 3 Phase, Line-Line)	Phase, Line-Line)	Line-Line)
Nominal Rating for 3-		·	
phase + Neutral, 4 Wire +	(220 VAC/ 230 VAC/240 V	(220 VAC/ 230 VAC/240 V AC, 3	(220 VAC/ 230 VAC/240 V AC, 3 Phase,
Ground input	AC, 3 Phase, Line – Neutral)	Phase, Line – Neutral)	Line – Neutral)
	342 V AC to 457 VAC Line-	342 V AC to 457 VAC Line- Line	342 V AC to 457 VAC Line- Line
Input Voltage,	Line		
Operating range for 3-		(198 VAC – 264 V AC, 3 Phase, Line –	(198 VAC – 264 V AC, 3 Phase, Line –
phase + Neutral, 4 Wire +	(198 VAC – 264 V AC, 3	Neutral)	Neutral)
Ground input	Phase, Line – Neutral)	<u> </u>	,
· P···	,		
Input Current, Maximum	20 A (RMS) at	28 A (RMS) at	56 A (RMS) at
with	180 VAC	180 VAC	180 VAC
3-Phase Input, 3 Wire+			
ground			
Input Current, Maximum	11 A (RMS) at	14 A (RMS) at	28 A (RMS) at
	,		
with	342 VAC to 457 VAC:	I 342 VAC to 457 VAC	1 342 VAC to 457 VAC
with 3-Phase + Neutral Input, 3	342 VAC to 457 VAC;	342 VAC to 457 VAC	342 VAC to 457 VAC



AC Input Specifications	Continued
Model	AST 18K3
Enclosure	14U
	3 Phase, 3 Wire + Ground
Input voltage type (Only	(or)
factory configurable)	3 Phase + Neutral, 4 wire +
ractory configurable,	Ground
Input Voltage,	200/208/240 VAC, 3 Phase,
Nominal Rating for 3-	Line - Line
=	Lille - Lille
phase, 3 Wire + Ground	
input	400 2C4) (A C 2 Ph
Input Voltage,	180 - 264 VAC, 3 Phase,
Operating range for 3-	Line - Line
phase, 3 Wire + Ground	
input	
Input Voltage,	380 VAC/ 400 VAC/ 415
Nominal Rating for 3-	VAC, 3 Phase, Line-Line)
phase + Neutral, 4 Wire +	
Ground input	(220 VAC/ 230 VAC/240 V
Ground input	AC, 3 Phase, Line – Neutral)
	342 V AC to 457 VAC Line-
Input Voltage,	Line
Operating range for 3-	
phase + Neutral, 4 Wire +	(198 VAC – 264 V AC, 3
Ground input	Phase, Line – Neutral)
-	
Input Current, Maximum	64 A (RMS) at
with	180 VAC
3-Phase Input, 3 Wire+	
ground	
Input Current, Maximum	42 A (RMS) at
with	342 VAC to 457 VAC;
3-Phase + Neutral Input, 3	3.2 1/10 (3 13 / 1/10)
Wire + Ground	
vvii C + Gi Guiiu	



AC Input Specifications Continued		
Model	All Models	
Input Frequency, Nominal Rating	a) 50 Hz, 60 Hz, 400 Hz for 1U, 2U and 4U Models 50 Hz, 60 Hz for 14U models	
Input Frequency Range	a) 47-440 Hz for 1U, 2U and 4U Models 47- 63 Hz for 14U Models	
Inrush Current, typical	 a) 30 A (PK) at 264 VAC Line-Line for 1U and 2U Models b) 55 A (PK) at 264 V AC Line-Line for 3-Phase, 3 wire + Ground input 4U Models c) 55 A (PK) at 457 V AC Line-Line for 3-Phase, 4 wire + Ground input 4U Models d) 165 A (PK) at 264 V AC Line-Line for 3-Phase, 3 wire + Ground input 14U Models e) 165 A (PK) at 264 V AC Line-Line for 3-Phase, 4 wire + Ground input 14U Models 	
Efficiency ¹ , typical	75%	
Power Factor ² , typical	a) 1-Ph: 0.98; active PFC; 3-Ph: 0.95, active PFC for 1U and 2U Models b) 3-Ph: 0.95, active PFC for 4U and 14U Models	
Hold-Up Time ³ , typical	≥10 ms	
Isolation Voltage	2200 VAC, input to output; 1350 VAC, input to chassis	

¹ a) At full load and DC or 16 Hz to 1.2 kHz output frequency, with AC input voltage of 115 V(RMS) or 230 V(RMS), and 50/60 Hz input frequency for 1U and 2U Models

b) At full load and DC or 16 Hz to 1.2 kHz output frequency, with AC input voltage of 208 V(RMS) and 50/60 Hz input frequency for 4U and 14U 3 phase, 3 wire + Ground input type Models

c) At full load and DC or 16 Hz to 1.2 kHz output frequency, with AC input voltage of 400 V(RMS) and 50/60 Hz input frequency for 4U and 14U 3 phase + Neutral, 3 wire + Neutral + Ground input type Models

² a) At full load, with AC input voltage of 115 V(RMS) or 230 V(RMS), and 50/60 Hz input frequency for 1U and 2U Models

b) At full load and with AC input voltage of 208 V(RMS) and 50/60 Hz input frequency for 4U and 14U 3 phase, 3 wire + Ground input type Models

c) At full load and with AC input voltage of 208 V(RMS) and 50/60 Hz input frequency for 4U and 14U 3 phase + Neutral, 3 wire + Neutral + Ground input type Models

³ a) At full load, with AC input voltage of 115 V(RMS) or 230 V(RMS), and 50/60 Hz input frequency for 1U and 2U Models

b) At full load and with AC input voltage of 208 V(RMS) and 50/60 Hz input frequency for 4U and 14U 3 phase, 3 wire + Ground input type Models

c) At full load and with AC input voltage of 400 V(RMS) and 50/60 Hz input frequency for 4U and 14U 3 phase + Neutral, 3 wire + Neutral + Ground input type Models

Darameter	1 Specification	
Parameter	Specification	
Voltage Range, Full-Scale	AC, DC and AC+DC output: 0-500 V	
Voltage Accuracy	\pm (0.1% of actual + 0.2% of full-scale), add \pm 0.2% of full-scale/kHz for AC 16 Hz to 1 kHz; >1 kHz; add	
	±0.1% of full-scale for AC+DC mode. Valid from 5% to 100% of full-scale with sense leads connected.	
Voltage Resolution	20 mV; 25 mV (DC)	
Current Range,	AST 501, AST 751: ± 0-7.5 A(RMS);	
Maximum	AST 1501: ± 0-15 A(RMS);	
	AST 1503, AST 2253: ± 0-7.5 A(RMS) per phase;	
	AST 3003, AST 4503: ± 0-15 A(RMS) per phase;	
	AST 3001: ± 0-30 A(RMS);	
	AST 6003: ± 0-22.5 A(RMS) per phase	
	AST 12K3: ± 0-45 A(RMS) per phase	
	AST 18K3: ±0-67.5 A(RMS) per phase	
	1 Phase Output Mode in 3 Phase Modes: Rating times 3	
Current Accuracy	\pm (0.3% of actual + 0.5% of maximum) add \pm 0.3% of maximum/kHz for AC 16 Hz to 1 kHz; >1 kHz; add	
	±0.1% of maximum for AC+DC mode. Valid from 5% of full-scale to 100% of full-scale.	
Current Resolution	2 mA; 1-phase mode in 3-phase models: 6 mA.	
Peak Current Range,	AST 501, AST 751: ± 0-37.5 A(PK);	
Maximum	AST 1501: ± 0-75 A(PK);	
	AST 1503, AST 2253: ± 0-37.5 A(PK) per phase;	
	AST 3003, AST 4503: ± 0-75 A(PK) per phase;	
	AST 3001: ± 0-150 A(PK);	
	AST 6003: ± 0-112.5 A(PK) per phase	
	AST 12K3: ± 0-225 A(PK) per phase	
	AST 18K3: ± 0-337.5 A(PK) per phase	
	1 Phase Output Mode in 3 Phase Modes: Rating times 3	
Peak Current Accuracy	\pm (0.5% of actual + 0.5% of maximum), add \pm 0.3% of maximum/kHz for AC 16 Hz to 1 kHz; >1 kHz; add	
	±0.1% of maximum for AC+DC mode. Valid from 5% of full-scale to 100% of full-scale.	
Peak Current Resolution	5 mA; 1-phase mode in 3-phase models: 15 mA.	
Frequency Range	16 Hz to 5.0 kHz	
Frequency Accuracy	±(0.01% of actual + frequency resolution/2)	
Frequency Resolution	0.01 Hz: 16-81.91 Hz; 0.1 Hz: 82.0-819.1 Hz; 1 Hz: 820-5.0 kHz	
Phase Range	0-360°	
Phase Accuracy	±1°, 16 Hz to 100 Hz; ±2°, >100 Hz to 1 kHz; ±5°, >1 kHz	
Phase Resolution	0.1°, 16-100 Hz; 1°, >100 Hz to 5 kHz	
Real Power Range, Full-Scale	0-1.5 kW; 1-phase mode in 3-phase models: 4.5 kW.	
Real Power Accuracy	±(0.4% of actual + 0.7% of full-scale) for AC 16 Hz to 1 kHz; >1 kHz, add ±0.4% of full-scale/kHz; add	
,	±0.2% of full-scale for AC+DC mode.	
Real Power Resolution	1 W; 1-phase mode in 3-phase models: 3 W.	
Apparent Power, Full-Scale	0-1.5 kVA; 1-phase mode in 3-phase models: 4.5 kVA.	
Apparent Power Accuracy	\pm (0.4% of actual + 0.7% of full-scale), add \pm 0.4% of full-scale/kHz for AC 16 Hz to 1 kHz; >1 kHz; add	
	±0.2% of full-scale for AC+DC mode.	
Apparent Power Resolution	1 VA; 1-phase mode in 3-phase models: 3 VA.	
• • • • • • • • • • • • • • • • • • • •	0-1	
Power Factor Range	±2% of full-scale	
Power Factor Accuracy		
Power Factor Resolution	0.01 ove 100 counts of resolution; for multi-chassis configurations, multiply the output current and power, and the	

¹Accuracy specifications apply above 100 counts of resolution; for multi-chassis configurations, multiply the output current and power, and their accuracy specifications, by the number of chassis; power factor accuracy applies for PF > 0.5 and output apparent power > 50% of maximum rating; frequency measurement specifications valid for output voltage >5% of full-scale.



Harmonic Measurement		
Parameter	Specification	
Frequency, Fundamental	16-81.91 Hz, 82.0-819.1 Hz, 820-960 Hz	
Fundamental Frequency Resolution	0.01 Hz: 16-81.91 Hz; 0.1 Hz: 82.0-819.1 Hz; 1 Hz: 820-960 Hz	
Harmonic Frequency	32 Hz to 48 kHz; 2nd to 50th harmonic	
Fundamental Voltage Accuracy	±(0.2% of actual + 0.3% of full-scale) for 16 Hz to 960 Hz.	
Fundamental Voltage Resolution	20 mV	
Harmonic Voltage Accuracy	±(0.2% of actual + 0.3% of full-scale + 0.3% of full-scale/kHz).	
Harmonic Voltage Resolution	20 mV	
Fundamental Current Accuracy	±(0.4% of actual + 0.4% of full-scale) for 16 Hz to 960 Hz.	
Fundamental Current Resolution	2 mA; 1-phase mode in 3-phase models: 6 mA.	
Harmonic Current Accuracy	±(0.4% of actual + 0.6% of full-scale + 0.4% of maximum/kHz).	
Harmonic Current Resolution	2 mA; 1-phase mode in 3-phase models: 6 mA.	

Protection Functions	
Output Overvoltage Protection	Programmable to 115% of full-scale output voltage;
(OVP)	exceeding OVP threshold results in shutdown of output.
	User-selectable constant-current mode or current-limit mode, with programmable current setpoint;
Output Current Limit Protection	in constant-current mode, output current is regulated to setpoint;
output current Limit i rotection	in current limit mode, exceeding current-limit setpoint results in shutdown of output;
	current limit delay: programmable from 100 ms to 10s.
Output Short-Circuit Protection	Instantaneous and RMS current limit
AC Input Overcurrent Protection	Internal fuses in each phase for fault isolation; not user replaceable
AC Input Undervoltage Protection	Automatic shutdown for insufficient AC input voltage
AC Input Transient Protection	Protection to withstand EN61326-1, Class-A surge levels
Overtemperature Protection (OTP)	Internal temperature monitors cause shutdown of output if temperature thresholds are exceeded

Environmental	
Parameter	Specification
Operating Temperature	0°C to 40°C (32° F to 104° F)
Storage Temperature	-40°C to 85°C (-40°F to 185° F)
Altitude	2000 m (6,562 ft)
Relative Humidity	5-95 %, non-condensing
Vibration	MIL-PRF-28800F, Class 3; 5-500 Hz per Paragraph 4.5.5.3.1.
Shock	MIL-PRF-28800F, Class 3; 30G half-sine with 11ms duration per Paragraph 4.5.5.4.1.
Transportation Integrity	ISTA Test Procedure 1A

Mechanical	
Parameter	Specification
1U Dimensions	H, 1.75" (44.45 mm); W (front panel), 19.0" (482.6 mm); D, 23.0" (584.2 mm);
10 Dimensions	H, 1.75" (44.45 mm); W (chassis), 16.9" (429 mm); D, 23.0" (584 mm).
2U Dimensions	H, 3.47" (88.1 mm); W (front panel), 18.9" (480 mm); D, 23.0" (584 mm);
20 Differisions	H, 3.47" (88.1 mm); W (chassis), 16.9" (429.3 mm); D, 23.0" (584 mm).
4U Dimensions	H, 6.97" (177.04 mm); W (front panel), 18.9" (480 mm); D, 23.0" (584 mm);
40 Differisions	H, 6.97" (177.04 mm); W (chassis), 16.9" (429 mm); D, 23.0" (584 mm).
14U Dimensions	H, 24.5" (622 mm); W (front panel), 19.5" (495.3 mm); D, 29.6" (752 mm)
14U Dimensions (With Castor	H, 28.5" (724 mm); W (front panel), 19.5" (495.3 mm); D, 29.6" (752 mm)
wheels)	11, 26.5 (724 mm), w (none paner), 15.5 (455.5 mm), b, 25.6 (752 mm)
1U Unit Weight	AST 501/751: 19 lb / 8.6 kg;
10 Omt Weight	AST 1501: 22 lb / 10 kg.
2U Unit Weight	AST 1503/2253: 39 lb / 17.7 kg;
20 Omt Weight	AST 3003: 48 lb / 21.8 kg.
4U Unit Weight	AST 6003, 104 lb / 47.2 kg;
40 Omit Weight	AST 4503, 87 lb / 39.5 kg;
14U Unit weight	AST 12K3, 270 lb / 123 kg;
140 Offic Weight	AST 18K3, 400 lb / 182 kg;
1U Shipping Weight	AST 501/751: 29 lb / 13.2 kg;
10 Shipping Weight	AST 1501: 32 lb / 14.6 kg.
	AST 1503, 43 lb / 19.5 kg;
2U Shipping Weight	AST 2253: 45 lb / 20.5 kg;
20 Shipping Weight	AST 3001: 48 lb / 21.8 kg;
	AST 3003: 54 lb / 24.5 kg.
4U Shipping Weight	AST 6003, 104 lb / 47.2 kg;
40 Stubbling Meight	AST 4503, 93 lb / 42.2 kg;

Regulatory Compliance	
Parameter	Specification
EMC	CE marked for EMC Directive 89/336/EEC per EN61326-1:2013, Class-A for emissions and immunity as
	required for the EU CE Mark.
Safety *	CSA NRTL certified for US and Canada to CAN/CSA-C22.2 No. 61010-1-12, UL 61010-1 Third Edition. CE
	marked for LVD compliance 2006/95/EC to EN 61010-1 Third Edition as required for the EU CE mark.
CE Mark LVD Categories	Installation Overvoltage Category: II; Pollution Degree: 2; Class II equipment; indoor use only.
RoHS	CE marked for compliance with EU Directive 2011/65/EU for Restriction of Hazardous Substances in
KOHS	Electrical and Electronic Equipment.

 $^{^{*}}$ CSA NRTL certification on all models except AST12K3A1 and AST18K3A1 (14U).

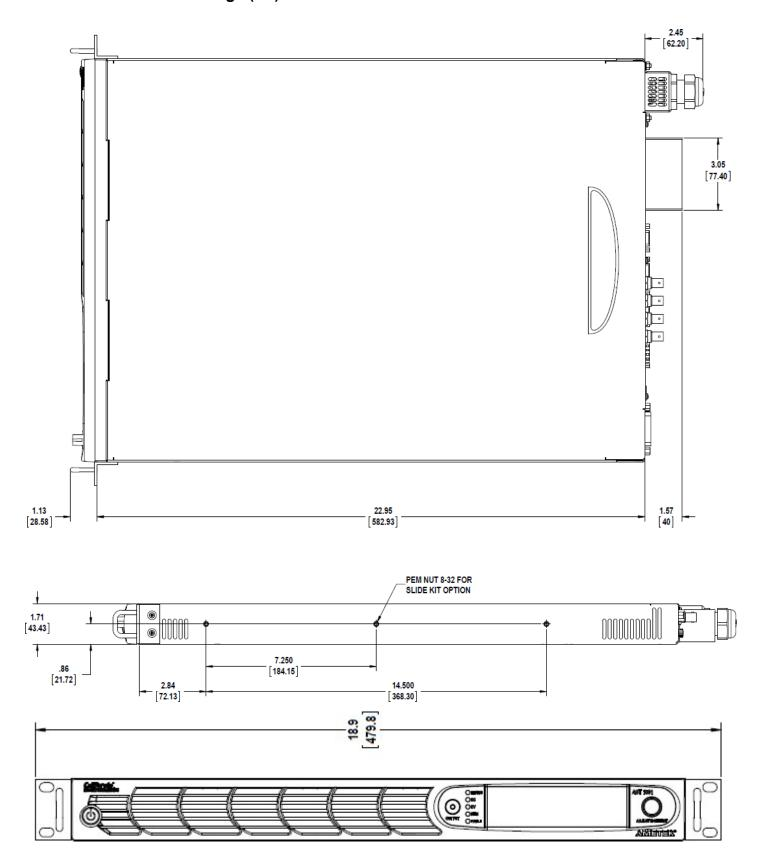
Option ¹	Description
B787	Avionics Electrical Power Quality Test Software; Boeing 787B3-0147 A/B/C (B787).
AMD	Avionics Electrical Power Quality Test Software; Airbus AMD24 C (A400M).
B787 & AMD	Includes both B787 and AMD options.
	Avionics Electrical Power Quality Test Software Package;
AVSTD	includes 160 (RTCA/DO160 E/F/G), 704 (MIL-STD 704 A/B/C/D/E/F),
	ABD (Airbus ADB100.1.8 D/E), A350 (Airbus ADB100.1.8.1 B/C).
AVALL	Avionics Electrical Power Quality Test Software Package; includes AVSTD, B787, AMD.
1399	MIL-STD-1399-300B shipboard power test software.
411	IEC 61000-4-11 voltage dips and interruptions EMC test software.
413	IEC 61000-4-13 harmonics and Inter-harmonics EMC test hardware and software.
411 & 413	Includes both 411 and 413 options.
MC	Options are installed in all chassis of a multi-chassis (MC) configuration.

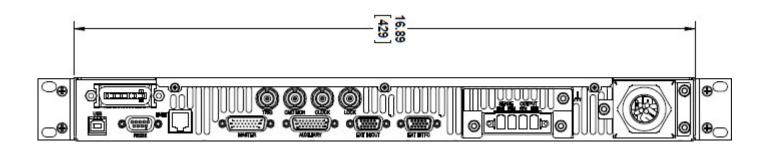
¹For Avionics options, reference the Avionics Software Manual (P/N 4994-971) for test details. All options require the use of the provided Asterion Virtual Panels, graphical user interface Windows application software (reference CD ROM CIC496).

Warranty Statement:

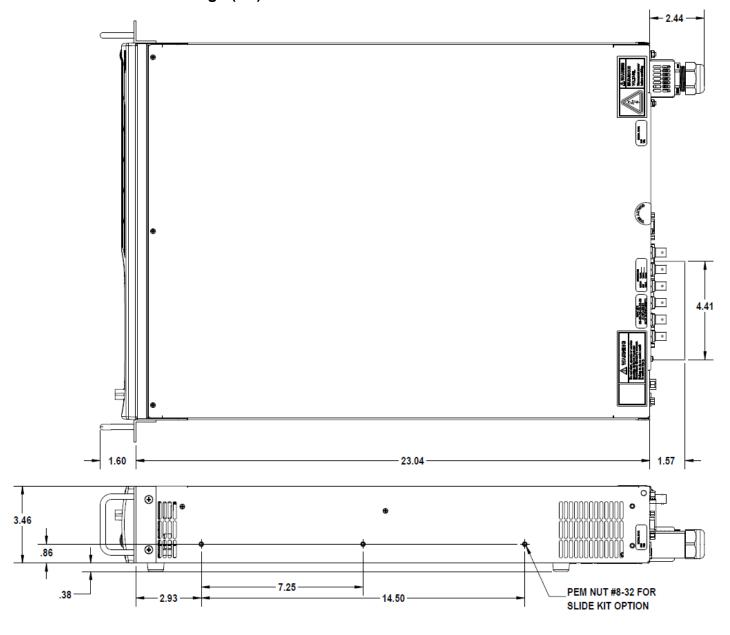
AMETEK Programmable Power Inc. warrants its products to be free from defects in material and workmanship. The warranty period is from the date of original shipment of the product to the original purchaser (see website for warranty periods by product). As of 10/1/19, all Asterion AC units come with an industry-leading five (5) year warranty. Extended warranties available and an enhanced Warranty+ option on new purchases is also available. Consult with your local sales representative to learn more.

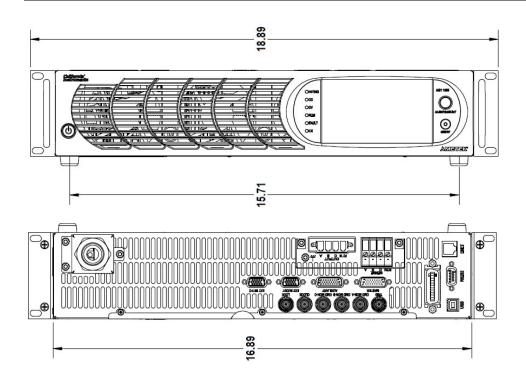
Chassis Dimension Drawings (1U)



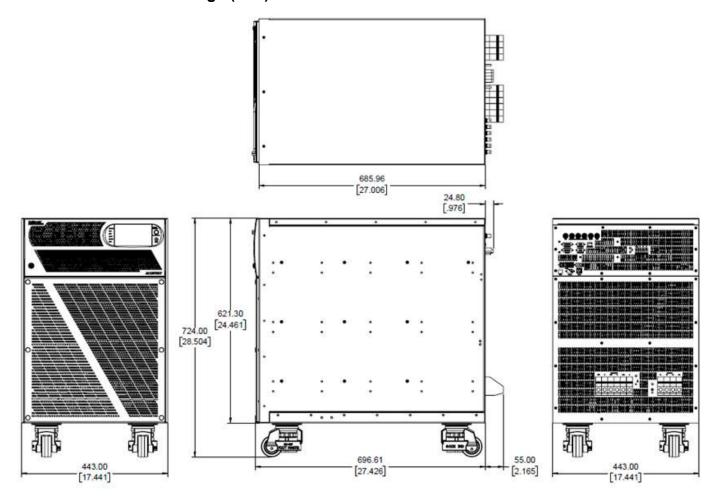


Chassis Dimension Drawings (2U)

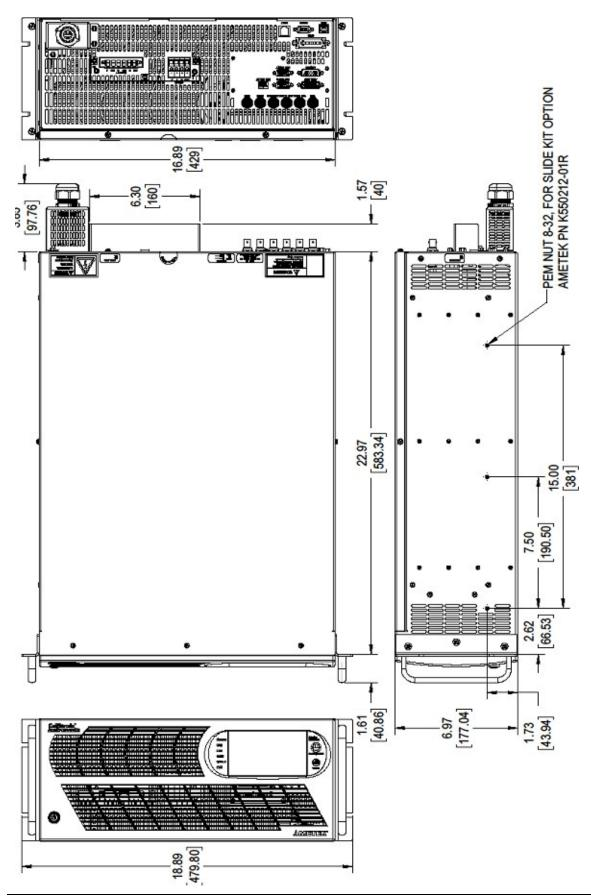




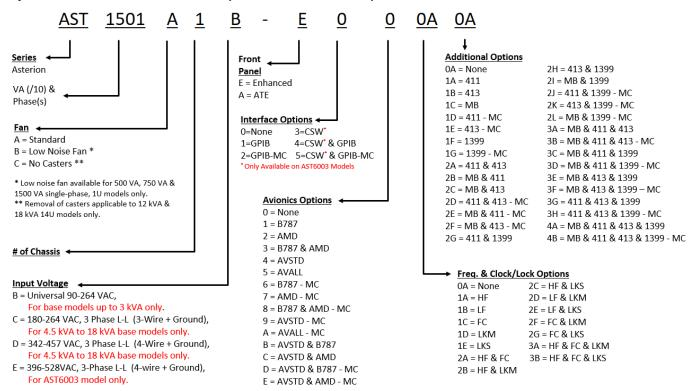
Chassis Dimension Drawings (14U)



Chassis Dimension Drawings (4U)



Options & Order Information (non-ASC versions)



Options and model descriptions:

Base Models	# of chassis	Phase(s) Out	Description	Size
AST0501A1	1	1	Programmable 500VA, 1 Phase, Dual Voltage Range	1U
AST0751A1	1	1	Programmable 750VA, 1 Phase, Dual Voltage Range	1U
AST1501A1	1	1	Programmable 1500VA, 1 Phase, Dual Voltage Range	1U
AST3001A1	1	1	Programmable 3000VA, 1 Phase, Dual Voltage Range	2U
AST1503A1	1	1 or 3	Programmable 1500VA, 1/3 Phase, Dual Voltage Range	2U
AST2253A1	1	1 or 3	Programmable 2250VA, 1/3 Phase, Dual Voltage Range	2U
AST3003A1	1	1 or 3	Programmable 3000VA, 1/3 Phase, Dual Voltage Range	2U
AST4503A1	1	1 or 3	Programmable 4500VA, 1/3 Phase, Dual Voltage Range	4U
AST6003A1	1	1 or 3	Programmable 6000VA, 1/3 Phase, Dual Voltage Range	4U
AST12K3A1	1	1 or 3	Programmable 12000VA, 1/3 Phase, Dual Voltage Range	14U
AST18K3A1	1	1 or 3	Programmable 18000VA, 1/3 Phase, Dual Voltage Range	14U
Multi-Chassis (MC) Packages	# of chassis	Phase(s) Out	Description	
AST1001A2 ^{1,2}	2	1	Programmable 1000VA, 1 Phase (includes two AST0501A1)	
AST4501A3 ^{1,2}	3	1	Programmable 4500VA, 1 Phase (includes three AST1501A1)	
AST9003A2 ^{1,2}	2	1 or 3	Programmable 9000VA, 1/3 Phase (includes two AST4503A1)	
AST12K3A2 ^{1,2}	2	1 or 3	Programmable 12000VA, 1/3 Phase (includes two AST6003A1)	
AST18K3A3 ^{1,2}	3	1 or 3	Programmable 18000VA, 1/3 Phase (includes three AST6003A1)	

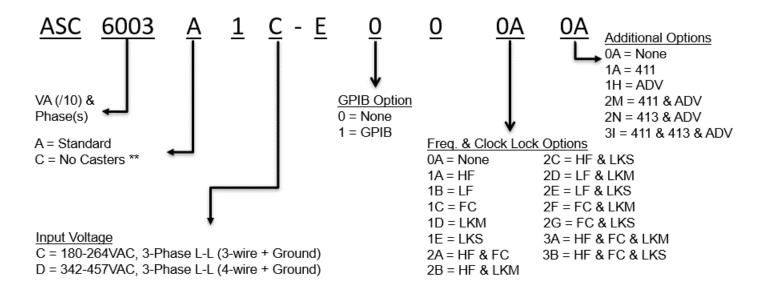
Consult factory for higher power and/or additional phase configurations

² Enhanced Version Multi-Chassis Packages include one Enhanced version chassis as the Leader. The remaining chassis are ATE version. For all Enhanced version chassis see "MB" option. One Parallel Communication System Interface Cable (PN: 890-010-26) is included for each Follower chassis.



¹ ATE version Multi-Chassis Packages include all ATE version chassis. Any chassis can be the Leader. One Parallel Communication System Interface Cable (PN: 890-010-26) is included for each Follower chassis.

Options & Order Information (ASC versions; AC Output Only)



^{**} Removal of casters applicable to 12 kVA and 18 kVA 14U models only.

Options and model descriptions:

Base Models	# of chassis	Phase(s) Out		Description			Size		
ASC4503A1	1	1 or 3	Programmable 450	00VA, 1/3 P	hase, 312	V Dual Vo	oltage Ran	ge, AC Output Only	4U
ASC6003A1	1	1 or 3	Programmable 600	00VA, 1/3 P	hase, 312	V Dual Vo	oltage Ran	ge, AC Output Only	4U
ASC12K3A1	1	1 or 3	Programmable 120	00VA, 1/3 F	hase, 312	2 V Dual V	oltage Ran	ge, AC Output Only	14U
ASC18K3A1	1	1 or 3	Programmable 180	00VA, 1/3 F	hase, 312	V Dual V	oltage Ran	ige, AC Output Only	14U
ASC Model Notes:									
- No DC output for ASC	models. \	/oltage ran	ge up to 312 VAC.						
- Harmonic measureme	ents with a	arbitrary wa	aveform generator a	re an option	nal featu	ire (-ADV	on Asteri	on ASC models.	
- Avionics test options	and MIL-ST	ΓD 1399 are	not available on ASC	models.					
- Multi-chassis systems		configured	manually by custom	ier. Howev	er, for m	ultiple un	its, it is ad	vised to sell the Ast	erion AST

Addendum: Asterion ASC Specifications – AC Output Only

Model	ASC 4503	ASC 6003	ASC 12K3
Enclosure	4U	4U	14U
Output Phase	3-Phase	3-Phase	3-Phase
Output Power	4500 VA/ 4500 W	6000 VA/ 6000 W	12000VA/ 12000W
AC Output Current, Full-Scale	Low-Range: 9.6 A (RMS) at 156 VAC. 15.0 A (1) (RMS) at 100 VAC for 3-Phase (3 Wire + GND) Model. 19.2 A (1) (RMS) at 78 VAC for 3-Phase + Neutral (4 Wire + GND) Model. High-Range: 4.8 A (RMS) at 312 VAC. 7.5 A (1) (RMS) at 200 VAC for 3-Phase (3 Wire + GND) Model. 9.6 A (1) (RMS) at 156 VAC for 3-Phase + Neutral (4 Wire + GND) Model. 1 phase output mode: rating times 3	Low-Range: 12.8 A (RMS) at 156 VAC. 22.4 A (1) (RMS) at 89 VAC. High-Range: 6.4 A (RMS) at 312 VAC. 11.2 A (1) (RMS) at 178 VAC. 1 phase output mode: rating times 3	Low-Range: 25.6 A (RMS) at 156 VAC. 44.4 A (1) (RMS) at 89 VAC. High-Range: 12.8 A (RMS) at 312 VAC. 22.4 A (1) (RMS) at 178 VAC. 1 phase output mode: rating times 3
Model	ASC 18K3		
Enclosure	14U		
Output Phase	3-Phase		
Output Power	18000 VA/ 18000 W		
AC Output Current, Full-Scale	Low-Range: 38.4 A (RMS) at 156 VAC. 67.2 A ⁽¹⁾ (RMS) at 89 VAC. High-Range: 19.2 A (RMS) at 312 VAC. 33.6 A (RMS) at 178 VAC. 1 phase output mode: rating times 3		

⁽¹⁾ See Constant-Power Mode Output Characteristic" on 1.1.2 for more information.

Model	All Models
Maximum RMS Output Current	For ASC6003, ASC12K3 and ASC18K3 Models: 175% of the full-scale RMS current at ≤57% of full-scale voltage. Refer to Figure 1-1 for graphs of current rating as a function of output frequency. For ASC4503 3-Phase (3 Wire + GND) AC input Model: 156% of the full-scale RMS current at ≤64% of full-scale voltage. Refer to Figure 1-2 for graphs of current rating as a function of output frequency. For ASC4503 3-Phase + Neutral (4 Wire + GND) AC input Model: 200% of the full-scale RMS current at ≤50% of full-scale voltage. Refer to Figure 1-3 for graphs of current rating as a function of output frequency
Constant-Power Mode Output Characteristics	For ASC6003, ASC12K3 and ASC18K3 Models: Constant-Power output capability in each output voltage range with full rated output power from 57% of full-scale output voltage to 100% of full-scale; the output current increases to 175% of rated current at 57% full-scale output voltage from

AC Voltage,	100% rated current at 100% of full-scale voltage. Refer to Figure 1-1 graphs for current rating as a function of output frequency. For ASC4503, 3-Phase (3 Wire + GND) Model AC input Model: Constant-Power output capability in each output voltage range with full rated output power from 64% of full-scale output voltage to 100% of full-scale; the output current increases to 156% of rated current at 64% full-scale output voltage from 100% rated current at 100% of full-scale voltage. Refer Figure 1-2 for graphs of current rating as a function of output frequency. For ASC4503, 3-Phase + Neutral (4 Wire + GND) AC input Model: Constant-Power output capability in each output voltage range with full rated output power from 50% of full-scale output voltage to 100% of full-scale; the output current increases to 200% of rated current at 50% full-scale output voltage from 100% rated current at 100% of full-scale voltage. Refer Figure 1-3 for graphs of current rating as a function of output frequency. Low-Range: 0 to 156 V(RMS); High-Range: 0 to 312 V(RMS)
Full-Scale Output Float	566 V(PK), maximum from either output terminal to chassis
Voltage	300 V(1 K), maximum nom entrer output terminar to chassis
Voltage Programming Accuracy	\pm (0.1% of actual + 0.2% of full-scale) for AC 16 Hz to 1.2 kHz; > 1.2 kHz, add \pm 0.2% of full-scale/kHz; Valid from 5% of full-scale to 156 VAC(RMS) in low-range and 312 VAC(RMS) in high-range; with sense leads connected.
Voltage Resolution	≤0.02 V, AC.
Voltage Temperature Coefficient, Typical	≤100 ppm/°C of full-scale
Voltage Stability, Typical	±0.1% of full-scale over 8 hours; with constant line, load, and temperature; with sense leads connected
Voltage Distortion	0.25% maximum, 16 Hz to 100 Hz; 0.5% maximum, >100Hz to 500 Hz; and 1% maximum, >500 Hz to 1.2 kHz, plus 1%/kHz to 5 kHz; with full linear load or no load
Voltage Slew Rate, Typical	≥10 V/µs with full-scale programmed voltage step
Current Programming Range	Programmable from zero to 200% of full-scale rating in each output range. Refer to Figure 1-1, Figure 1-2 and Figure 1-3 for graphs of current rating as a function of output frequency.
Current Programming Accuracy	± (0.3% of actual + 0.5% of full-scale) for AC 16 Hz to 1.2 kHz; Valid from 5% of full-scale to 100% of full-scale. HF option: for High-Range, add 1.2% of maximum/kHz; for Low-Range, add 0.1% of maximum/kHz; Valid from 20% of full-scale to 156% of full-scale.
Line Regulation	±0.015% of full-scale voltage, for a ±10% input line change; 40 Hz to 5 kHz.
Load Regulation	±0.025% of full-scale voltage, for 100% of rated resistive load change; 40 Hz to 1.2 kHz, above 1.2 kHz, add ±0.015% of full-scale/kHz
Voltage and Current Programming Overrange, Typical	1% of full-scale
Noise Level, Typical	AC output: 450 mV(RMS), low-range; 750 mV(RMS), high-range; at ≥40 Hz output frequency; bandwidth, 20 kHz to 1 MHz
Remote Sense	5 V(RMS), maximum total output lead drop
Crest Factor	ASC 6003, ASC12K3, ASC18K3: 5:1 of full-scale current in each output range (ratio of peak output current to RMS full-scale output current). ASC 4503 with 3-Phase + Neutral (4 Wire + GND) AC input Model: 7:1 of full-scale current in each output range (ratio of peak output current to RMS full-scale output current). ASC 4503 with 3-Phase (3 Wire + GND) AC input Model: 5:1 of full-scale current in each output range (ratio of peak output current to RMS full-scale output current).
Power Factor	0, lagging to 0, leading

	Г
Frequency Range	Standard models: 16 Hz to 1.2 kHz;
	LF option: 16 Hz to 550 Hz;
	HF option: 16 Hz to 5 kHz.
Frequency	Standard models: ±(0.01% of actual + frequency resolution/2);
Accuracy	FC option: ±0.25%.
Frequency	0.01 Hz resolution, 16-81.91 Hz;
Resolution	0.1 Hz resolution, 82-819.1 Hz;
	1 Hz resolution, 820-5000 Hz;
	with LKM/LKS option: 1 Hz resolution, 16-5000 Hz.
Frequency Temperature	10 ppm/°C of full-scale in each range
Coefficient, Typical	
Phase Programming Range	0.0 ° to 360.0 °, relative to external synchronization signal; in multi-phase group, Auxiliary unit output voltage is relative to the Leader unit output voltage, with the Leader unit as reference 0°.
Phase Accuracy	±1°, 16 Hz to 100 Hz; ±2° >100 Hz to 1.2 kHz, plus ±1°/kHz above 1.2 kHz
Phase Programming Resolution	±0.4°

Constant-Power Mode Output Characteristic

• The Constant-Power mode for the ASC6003, ASC12K3, ASC18K3 has an output characteristic where full rated output power is available from 57% of full-scale output voltage to 100% of full-scale output voltage, as depicted in the graphs of Figure 1-1. The output current versus output voltage follows a constant-power relation where the output current would be 175% of the full-scale value when the output voltage is 57% of full-scale. The current ratings are also a function of output frequency above 1 kHz as shown in Figure 1-1.

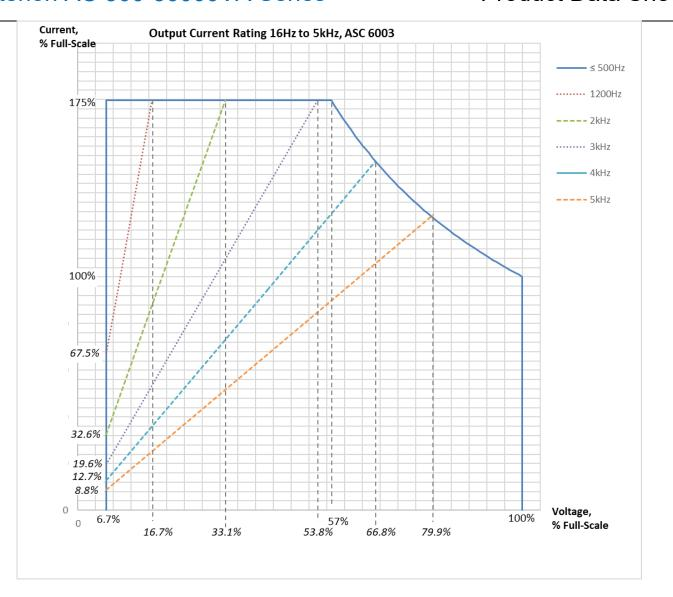


Figure 1-1. Constant-Power: Output Current Versus Voltage, ASC 6003, ASC12K3, ASC18K3

• The Constant-Power mode for 4503, 3-Phase (3 Wire + GND) has an output characteristic where full rated output power is available from 64% of full-scale output voltage to 100% of full-scale output voltage, as depicted in the graphs of Figure 1-2. The output current versus output voltage follows a constant-power relation where the output current would be 156% of the full-scale value when the output voltage is 64% of full-scale. The current ratings are also a function of output frequency, as shown in Figure 1-2 for the ASC4503 above 1 kHz.

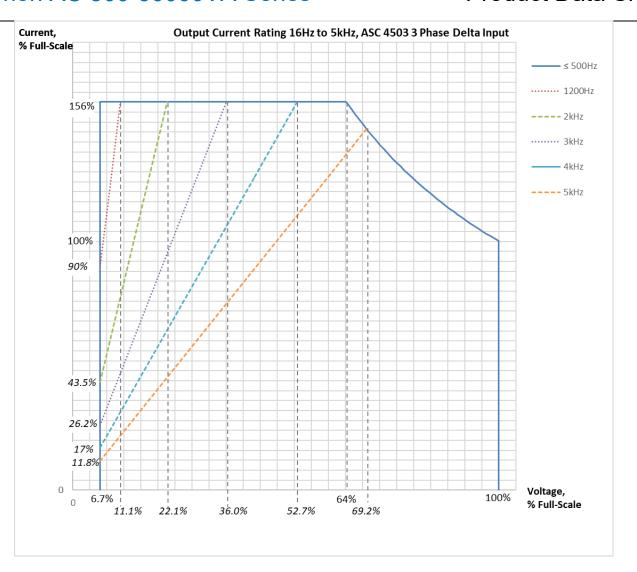


Figure 1-2. Constant-Power: Output Current Versus Voltage, ASC4503 3-Phase (3 Wire + GND) AC input type.

• The Constant-Power mode for 4503, 3-Phase + Neutral (4 Wire + GND) has an output characteristic where full rated output power is available from 50% of full-scale output voltage to 100% of full-scale output voltage, as depicted in the graph of Figure 1-3. The output current versus output voltage follows a constant-power relation where the output current would be 200% of the full-scale value when the output voltage is 50% of full-scale. The current ratings are also a function of output frequency, as shown in Figure 1-3 for the ASC4503 above 1 kHz.

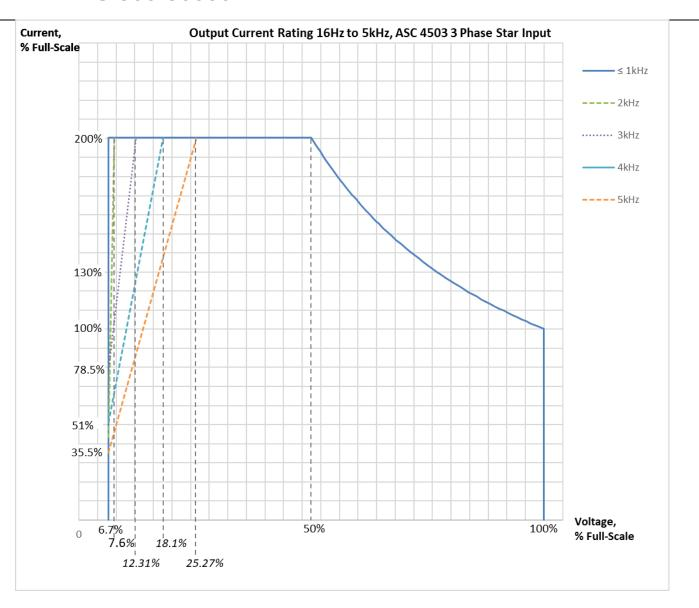


Figure 1-3. Constant-Power: Output Current Versus Voltage, ASC4503 3-Phase + Neutral (4 Wire + GND) AC input type.

AC Input Specifications

Model	ASC 4503	ASC 6003	ASC12K3
Enclosure	4U	4U	14U
Input voltage type (Only factory configurable)	3 Phase, 3 Wire + Ground (or) 3 Phase + Neutral (4 wire + Ground)	3 Phase, 3 Wire + Ground (or) 3 Phase + Neutral, (4 wire + Ground	3 Phase, 3 Wire + Ground (or) 3 Phase + Neutral, 4 wire + Ground
Input Voltage, Nominal Rating for 3- phase, 3 Wire + Ground input	200/208/240 VAC, 3 Phase, Line - Line	200/208/240 VAC, 3 Phase, Line - Line	200/208/240 VAC, 3 Phase, Line - Line

Input Voltage, Operating range for 3- phase, 3 Wire + Ground input	180 - 264 VAC, 3 Phase, Line - Line	180 - 264 VAC, 3 Phase, Line - Line	180 - 264 VAC, 3 Phase, Line - Line
Input Voltage, Nominal Rating for 3-	380 VAC/ 400 VAC/ 415 VAC, 3 Phase, Line- Line)	380 VAC/ 400 VAC/ 415 VAC, 3 Phase, Line- Line)	380 VAC/ 400 VAC/ 415 VAC, 3 Phase, Line-Line)
phase + Neutral, 4 Wire + Ground input	(220 VAC/ 230 VAC/240 V AC, 3 Phase, Line – Neutral)	(220 VAC/ 230 VAC/240 V AC, 3 Phase, Line – Neutral)	(220 VAC/ 230 VAC/240 V AC, 3 Phase, Line – Neutral)
Input Voltage, Operating range for 3-	342 V AC to 457 VAC Line- Line	342 V AC to 457 VAC Line- Line	342 V AC to 457 VAC Line- Line
phase + Neutral, 4 Wire + Ground input	(198 VAC – 264 V AC, 3 Phase, Line – Neutral)	(198 VAC – 264 V AC, 3 Phase, Line – Neutral)	(198 VAC – 264 V AC, 3 Phase, Line – Neutral)
Input Current, Maximum with 3-Phase Input, 3 Wire+ ground	20 A (RMS) at 180 VAC	28 A (RMS) at 180 VAC	56 A (RMS) at 180 VAC
Input Current, Maximum with 3-Phase + Neutral Input, 3 Wire + Ground	11 A (RMS) at 342 VAC to 457 VAC;	14 A (RMS) at 342 VAC to 457 VAC	28 A (RMS) at 342 VAC to 457 VAC
Model	ASC 18K3		
Enclosure	14U		
Input voltage type (Only factory configurable)	3 Phase, 3 Wire + Ground (or) 3 Phase + Neutral, 4 wire + Ground		
Input Voltage, Nominal Rating for 3- phase, 3 Wire + Ground input	200/208/240 VAC, 3 Phase, Line - Line		
Siouria iriput			
Input Voltage, Operating range for 3- phase, 3 Wire + Ground input	180 - 264 VAC, 3 Phase, Line - Line		
Input Voltage, Operating range for 3- phase, 3 Wire +			
Input Voltage, Operating range for 3- phase, 3 Wire + Ground input Input Voltage,	380 VAC/ 400 VAC/ 415 VAC, 3 Phase, Line-		
Input Voltage, Operating range for 3- phase, 3 Wire + Ground input Input Voltage, Nominal Rating for 3- phase + Neutral, 4 Wire + Ground input	380 VAC/ 400 VAC/ 415 VAC, 3 Phase, Line-Line) (220 VAC/ 230 VAC/240 V AC, 3 Phase, Line –		
Input Voltage, Operating range for 3- phase, 3 Wire + Ground input Input Voltage, Nominal Rating for 3- phase + Neutral, 4 Wire + Ground input	Line - Line 380 VAC/ 400 VAC/ 415 VAC, 3 Phase, Line- Line) (220 VAC/ 230 VAC/240 V AC, 3 Phase, Line – Neutral) 342 V AC to 457 VAC		
Input Voltage, Operating range for 3- phase, 3 Wire + Ground input Input Voltage, Nominal Rating for 3- phase + Neutral, 4 Wire + Ground input Input Voltage, Operating range for 3- phase + Neutral, 4 Wire	380 VAC/ 400 VAC/ 415 VAC, 3 Phase, Line-Line) (220 VAC/ 230 VAC/240 V AC, 3 Phase, Line – Neutral) 342 V AC to 457 VAC Line- Line (198 VAC – 264 V AC, 3		

3-Phase Input, 3 Wire+ ground		
Input Current, Maximum with	42 A (RMS) at 342 VAC to 457 VAC;	
3-Phase + Neutral Input, 3 Wire + Ground		

Model	All Models	
Input Frequency, Nominal Rating	a) 50 Hz, 60 Hz, 400 Hz for 4U Models b) 50 Hz, 60 Hz for 14U Models	
Input Frequency Range	a) 47-440 Hz for 4U Modelsb) 47-63 Hz for 14U Models	
Inrush Current, typical	 a) 55 A (PK) at 264 V AC Line-Line for 3-Phase, 3 wire + Ground input 4U Models b) 55 A (PK) at 457 V AC Line-Line for 3-Phase, 4 wire + Ground input 4U Models d) 165 A (PK) at 264 V AC Line-Line for 3-Phase, 3 wire + Ground input 14U Models e) 165 A (PK) at 264 V AC Line-Line for 3-Phase, 4 wire + Ground input 14U Models 	
Efficiency ¹ , typical	75%	
Power Factor ² , typical	b) 3-Ph: 0.95, active PFC for 4U	
Hold-Up Time ³ , typical	≥10 ms	
Isolation Voltage	2200 VAC, input to output; 1350 VAC, input to chassis	

 $^{^{1}}$ a) At full load and 16 Hz to 1.2 kHz output frequency, with AC input voltage of 208 V(RMS) and 50/60 Hz input frequency for 4U and 14U 3 phase, 3 wire + Ground input type Models

AC Output Measurements

Parameter	Specification ¹
Voltage Range, Full-Scale	AC: 0-312 V(RMS)
Voltage Accuracy	± (0.1% of actual + 0.2% of full-scale) for AC 16 Hz to 1.2 kHz; >1.2 kHz, add ±0.2% of full-scale/kHz; Valid from 5% of full-scale to 156 VAC(RMS) in low-range and 312 VAC(RMS) in high-range; with sense leads connected.
Voltage Resolution	20 mV
Current Range, Maximum	ASC 4503: ± 0-9.6 A(RMS) per phase ASC 6003: ± 0-12.8 A(RMS) per phase ASC 12K3: ± 0-25.6 A(RMS) per phase ASC 18K3: ±0-38.4 A(RMS) per phase

b) At full load and 16 Hz to 1.2 kHz output frequency, with AC input voltage of 400 V(RMS) and 50/60 Hz input frequency for 4U 3 phase + Neutral, 3 wire + Neutral + Ground input type Models

² a) At full load and with AC input voltage of 208 V(RMS) and 50/60 Hz input frequency for 4U and 14U 3 phase, 3 wire + Ground input type Models

b) At full load and with AC input voltage of 208 V(RMS) and 50/60 Hz input frequency for 4U and 14U 3 phase + Neutral, 3 wire + Neutral + Ground input type Models

³ a) At full load and with AC input voltage of 208 V(RMS) and 50/60 Hz input frequency for 4U 3 phase, 3 wire + Ground input type Models

b) At full load and with AC input voltage of 400 V(RMS) and 50/60 Hz input frequency for 4U 3 phase + Neutral, 3 wire + Neutral + Ground input type Models

	1 Phase Output Mode in 3 Phase Modes: Rating times 3
Current Accuracy	\pm (0.3% of actual + 0.5% of maximum) for AC 16 Hz to 1.2 kHz; add $\pm 0.3\%$ of maximum/kHz; Valid from 5% of full-scale to 100% of full-scale.
Current Resolution	2 mA; 1-phase mode in 3-phase models: 6 mA.
Peak Current Range,	ASC 4503: ± 0-48 A(PK) per phase
Maximum	ASC 6003: ± 0-64 A(PK) per phase
	ASC 12K3: ± 0-128 A(PK) per phase
	ASC 18K3: ± 0-192 A(PK) per phase
	1 Phase Output Mode in 3 Phase Modes: Rating times 3
Peak Current Accuracy	$\pm (0.5\%$ of actual + 0.7% of maximum) for AC 16 Hz to 1.2 kHz; Valid from 5% of full-scale to 100% of full-scale.
	HF Option: for High-Range, add 1.2% of maximum/kHz; for Low-Range, add 0.1% of maximum/kHz. Valid from 20% of full-scale to 200% of full-scale.
Peak Current Resolution	5 mA; 1-phase mode in 3-phase models: 15 mA.
Frequency Range	16 Hz to 5.0 kHz
Frequency Accuracy	± (0.01% of actual + frequency resolution/2)
Frequency Resolution	0.01 Hz: 16-81.91 Hz; 0.1 Hz: 82.0-819.1 Hz; 1 Hz: 820-5.0 kHz
Phase Range	0-360°
Phase Accuracy	±1°, 16 Hz to 100 Hz; ±2°, >100 Hz to 1.2 kHz; ±5°, >1.2 kHz
Phase Resolution	0.1°, 16-100 Hz; 1°, >100 Hz to 5 kHz
Real Power Range, Full-Scale	Output power rating of model.
Real Power Accuracy	± (0.4% of actual + 0.7% of full-scale) for AC 16 Hz to 1.2 kHz; >1.2 kHz, add ±0.4% of full-scale/kHz;
Real Power Resolution	1 W; 1-phase mode in 3-phase models: 3 W.
Apparent Power, Full-Scale	Output power rating of model.
Apparent Power Accuracy	± (0.4% of actual + 0.7% of full-scale) for AC 16 Hz to 1.2 kHz; >1.2 kHz, add ±0.4% of full-scale/kHz.
Apparent Power Resolution	1 VA; 1-phase mode in 3-phase models: 3 VA.
Power Factor Range	0-1
Power Factor Accuracy	±2% of full-scale
Power Factor Resolution	0.01

¹Accuracy specifications apply above 100 counts of resolution; for multi-chassis configurations, multiply the output current and power, and their accuracy specifications, by the number of chassis; power factor accuracy applies for PF > 0.5 and output apparent power > 50% of maximum rating; frequency measurement specifications valid for output voltage >5% of full-scale.

Harmonics Measurements

This will be applicable only when ADV option is enabled.

Parameter	Specification
Frequency, Fundamental	16-81.91 Hz, 82.0-819.1 Hz, 820-960 Hz
Fundamental Frequency Resolution	0.01 Hz: 16-81.91 Hz; 0.1 Hz: 82.0-819.1 Hz; 1 Hz: 820-960 Hz
Harmonic Frequency	32 Hz to 48 kHz; 2 nd to 50 th harmonic
Fundamental Voltage Accuracy	± (0.2% of actual + 0.3% of full-scale) for 16 Hz to 960 Hz.

Fundamental Voltage Resolution	20 mV
Harmonic Voltage Accuracy	± (0.2% of actual + 0.3% of full-scale + 0.3% of full-scale/kHz).
Harmonic Voltage Resolution	20 mV
Fundamental Current Accuracy	± (0.4% of actual + 0.6% of full-scale) for 16 Hz to 960 Hz.
Fundamental Current Resolution	2 mA; 1-phase mode in 3-phase models: 6 mA.
Harmonic Current Accuracy	± (0.4% of actual + 0.6% of full-scale + 0.4% of maximum/kHz).
Harmonic Current Resolution	2 mA; 1-phase mode in 3-phase models: 6 mA.

Protection Function Characteristics

Function	Characteristic
Output Overvoltage Protection (OVP)	Programmable to 115% of full-scale output voltage for each phase; exceeding OVP threshold results in shutdown of output.
	User-selectable constant-current mode or current-limit mode, with programmable current setpoint;
Output Current Limit Protection	in constant-current mode, output current is regulated to setpoint;
Output Current Limit Protection	in current limit mode, exceeding current-limit setpoint results in shutdown of output;
	current limit delay: programmable from 100 ms to 10s.
Output Short-Circuit Protection	Instantaneous and RMS current limit
AC Input Overcurrent Protection	Internal fuses in each phase for fault isolation; not user replaceable
AC Input Undervoltage Protection	Automatic shutdown for insufficient AC input voltage
AC Input Transient Protection	Protection to withstand EN61326-1, Class-A surge levels
Overtemperature Protection (OTP)	Internal temperature monitors cause shutdown of output if temperature thresholds are exceeded

Environmental Specifications

Parameter	Specification
Operating Temperature	0°C to 40°C (32° F to 104° F)
Storage Temperature	-40°C to 85°C (-40°F to 185° F)
Altitude	2000 m (6,562 ft)
Relative Humidity	5-95 %, non-condensing
Vibration	MIL-PRF-28800F, Class 3; 5-500 Hz per Paragraph 4.5.5.3.1.
Shock	MIL-PRF-28800F, Class 3; 30G half-sine with 11ms duration per Paragraph 4.5.5.4.1.
Transportation Integrity	ISTA Test Procedure 1A

Mechanical Specifications

Parameter	Specification
4U Dimensions	H, 6.97" (177 mm); W (front panel), 18.9" (480 mm); D, 23.0" (584 mm); H, 6.97" (177 mm); W (chassis), 16.9" (429 mm); D, 23.0" (584 mm).

14U Dimensions	Rackmount: H, 24.5" (622 mm); W, 17.44" (443 mm); D, 29.6" (752 mm) Standalone (with casters): H, 28.5" (724 mm); W, 17.44" (443 mm); D, 29.6" (752 mm)
4U Unit Weight	ASC 6003, 98 lb. / 44.5 kg; ASC 4503, 87 lb. / 39.5 kg;
14U Unit weight	AST 12K3, 305 lb. / 138.4 kg; AST 18K3, 401 lb. / 181.9 kg;
4U Shipping Weight	ASC 6003, 104 lb. / 47.2 kg; ASC 4503, 93 lb. / 42.2 kg;
14U Shipping Weight	AST 12K3, 448 lb. / 203.2 kg; AST 18K3, 544 lb. / 246.7 kg;
Chassis Material	Steel with plastic front panel
Chassis Finish	Galvanized Zinc, G90 for 4U Models Black power-coat chassis with galvanized-zinc (G90) panels for 14U Models
Installation	Protective covers are provided for AC input and AC output; bench-top: removable feet for the chassis; rack-mount: per ANSI-EIA-310-D, with front panel mounting flanges and chassis provisions for mounting rack slides; slides option available.
Cooling	Force-air cooling; linear, variable fan speed control; air intake at front/sides and exhaust at rear.
Acoustic Noise	4U Models: 62 dBA, maximum; measured at 1 m with A-weighting. 14U Models: xx dBA, maximum; measured at 1m with A-weighting.

Regulatory Agency Compliance

Parameter	Specification
EMC	CE marked for EMC Directive 89/336/EEC per EN61326-1:2013, Class-A for emissions and immunity as required for the EU CE Mark.
Safety *	CSA NRTL certified for US and Canada to CAN/CSA-C22.2 No. 61010-1-12, UL 61010-1 Third Edition. CE marked for LVD compliance 2006/95/EC to EN 61010-1 Third Edition as required for the EU CE mark.
CE Mark LVD Categories	Installation Overvoltage Category: II; Pollution Degree: 2; Class II equipment; indoor use only.
RoHS	CE marked for compliance with EU Directive 2011/65/EU for Restriction of Hazardous Substances in Electrical and Electronic Equipment.

^{*} CSA NRTL certification on all models except ASC12K3A1 and ASC18K3A1 (14U).

Firmware/Software Options

Option ¹	Description
ADV	This indicates the presence of advanced capabilities for waveform generation and measurement analysis.
411	IEC 61000-4-11 voltage dips and interruptions EMC test software.
411 & ADV	Includes both 411 and ADV
413 & ADV	IEC 61000-4-13 harmonics and Inter-harmonics EMC test hardware and software and ADV
411 & 413 & ADV	Includes 411, 413 & ADV options

Warranty Statement:

AMETEK Programmable Power Inc. warrants its products to be free from defects in material and workmanship. The warranty period is from the date of original shipment of the product to the original purchaser (see website for warranty periods by product). As of 10/1/19, all Asterion AC units come with an industry-leading five (5) year warranty. Extended warranties available and an enhanced Warranty+ option on new purchases is also available. Consult with your local sales representative to learn more.